Features

High-precision control.

Adjustable while under pressure.

Leak-free in closed condition.

Flow in either direction.

Intermediate plate NG 6 to

DIN 24340.

Counter nut for flow rate limitation.



Throttle valves

- for inlet and outlet throttling
- as screw/in cartridge
- as intermediate plate valve

Controllable throttle valves are used for the adjustment of certain flow rates. The moving speed of a consumer can be influenced with the valves.

Throttle check valves

For applications where the flow shall be throttled in one direction and be unthrottled in the other direction.

Technical data

Hydraulic fluid	mineral oil according to DIN 51524
	(other fluids on request)
Fluid temperature range	NBR: -30 to 80 °C
	FPM: -20 to 80 °C
Ambient temperature range	-30 to 50 °C
Viscosity range	5 to 400 cSt (optimal: 10 - 68 cSt)
Porting	NG 6 according to DIN 24340/ ISO 4401 / CETOP RP 121 H
Operating pressure max. connection P, A, B	700 bar
Pressure admissible max. connection T	350 bar
Flow rate max.	25 l/min
Filtration	according to NAS 1638, class 6 or ISO/DIN 4406 15/12
Weight	see dimension drawing
Material / surface treatement	steel parts: galvanized, black cromized
	cartridge: steel-corrosion resistant
	adjusting knob: cast iron

Accessoires

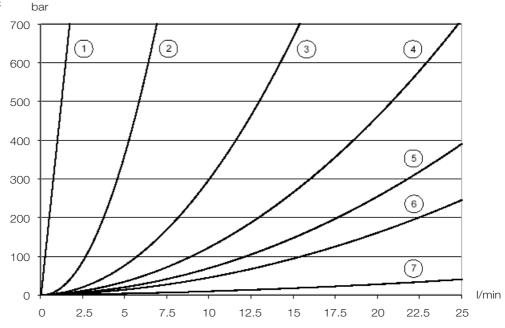
IFor each valve the following is included: 4 pieces O-rings 9,25 x 1,78 mm 90°ShA part no. 900195

Tie bolts / fixing screws and subplates see technical data sheet AP / RP

Operating instructions see BA-BV700

Characteristic intermediate plate valve

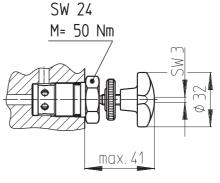
Measured at v = 32 cSt, T = 40 °C



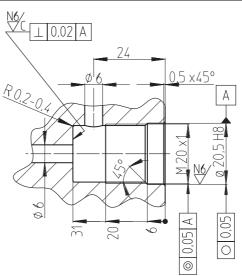
Screw/in cartridges

Design revision A Weight 0,12 kg **Type** SD700-6-E-25-P-A*00 SD700-6-E-25-V-A*00





Bore dimension




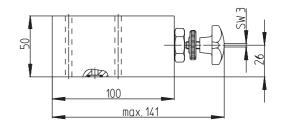
Throttle valves

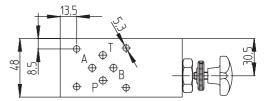
Design revision A Weight 1,9 kg

Туре

SD700-6-PP-25-P-A*00 SD700-6-PP-25-V-A*00








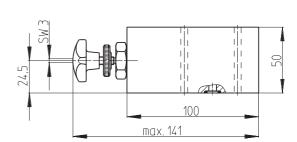
Throttle valves

Design revision A Weight 1,9 kg

Type

SD700-6-AA-25-P-A*00 SD700-6-AA-25-V-A*00



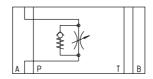


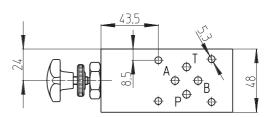
Throttle check valves

Design revision A Weight 1,9 kg

Type

SDRV700-6-AA-25-P-A*00 SDRV700-6-AA-25-V-A*00






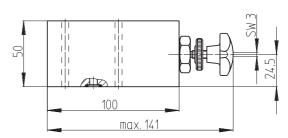
Throttle valves

Design revision A Weight 1,9 kg

Type

SD700-6-BB-25-P-A*00 SD700-6-BB-25-V-A*00



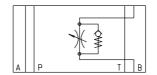


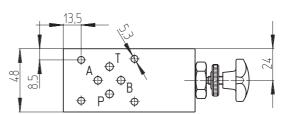
Throttle check valves

Design revision A Weight 1,9 kg

Type

SDRV700-6-BB-25-P-A*00 SDRV700-6-BB-25-V-A*00



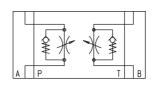


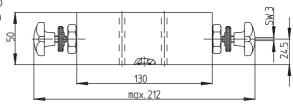
Throttle check valves

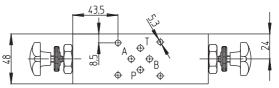
Design revision A Weight 2,6 kg

Туре

SDRV700-6-AABB-25-P-A*00 SDRV700-6-AABB-25-V-A*00









Bieri Hydraulik AG

Könizstrasse 274 CH-3097 Liebefeld/Schweiz

Design and data subject to modification

Tel. +41 31 970 09 09 Fax +41 31 970 09 10 sales@bierihydraulik.com